

1.5A, 50V - 1000V High Efficient Rectifier

FEATURES

- AEC-Q101 qualified available
- Glass passivated chip junction
- High efficiency, Low V_F
- · High current capability
- High surge current capability
- Low power loss
- RoHS Compliant
- Halogen-free according to IEC 61249-2-21

APPLICATIONS

- DC to DC converter
- Switching mode converters and inverters
- Freewheeling application

MECHANICAL DATA

- Case: DO-204AC (DO-15)
- Molding compound meets UL 94V-0 flammability rating
- Terminal: Pure tin plated leads, solderable per J-STD-002
- Meet JESD 201 class 2 whisker test
- · Polarity: Indicated by cathode band
- Weight: 0.400g (approximately)

KEY PARAMETERS					
PARAMETER	VALUE	UNIT			
I _F	1.5	Α			
V_{RRM}	50 - 1000	V			
I _{FSM}	50 A				
T_{JMAX}	150	°C			
Package	DO-204AC (DO-15)				
Configuration	Single die				









		HER								
PARAMETER	SYMBOL	151G	152G	153G	154G	155G	156G	157G	158G	UNIT
Marking code on the device		HER 151G	HER 152G	HER 153G	HER 154G	HER 155G	HER 156G	HER 157G	HER 158G	
Repetitive peak reverse voltage	V_{RRM}	50	100	200	300	400	600	800	1000	V
Reverse voltage, total rms value	$V_{R(RMS)}$	35	70	140	210	280	420	560	700	V
Forward current	I _F	1.5					Α			
Surge peak forward current, 8.3ms single half sine wave superimposed on rated load	I _{FSM}	50						А		
Junction temperature	T_J	-55 to +150					°C			
Storage temperature	T _{STG}	-55 to +150					°C			



THERMAL PERFORMANCE					
PARAMETER	SYMBOL	TYP	UNIT		
Junction-to-ambient thermal resistance	R _{OJA}	60	°C/W		

PARAMETER		CONDITIONS	SYMBOL	TYP	MAX	UNIT
(1)	HER151G HER152G HER153G HER154G			-	1.0	V
Forward voltage ⁽¹⁾	HER155G		V _F	-	1.3	V
	HER156G HER157G HER158G			-	1.7	V
D)	T _J = 25°C		-	5	μΑ
Reverse current @ rated V _R ⁽²⁾	,	T _J = 125°C	I _R	-	150	μΑ
Junction capacitance	HER151G HER152G HER153G HER154G HER155G HER155G 1MHz, V _R = 4.0V C _J	CJ	35	-	pF	
	HER156G HER157G HER158G			20	-	pF
Reverse recovery time	HER151G HER152G HER153G HER154G HER155G	HER151G HER152G HER153G HER154G I _F = 0.5A, I _R = 1.0A,		-	50	ns
	HER156G HER157G HER158G	"		-	75	ns

Notes:

- 1. Pulse test with PW = 0.3ms
- 2. Pulse test with PW = 30ms

ORDERING INFORMATION					
ORDERING CODE ⁽¹⁾⁽²⁾	PACKAGE	PACKING			
HER15xG	DO-204AC (DO-15)	3,500 / Tape & Reel			
HER15xG A0G	DO-204AC (DO-15)	1,500 / Ammo box			
HER15xGH	DO-204AC (DO-15)	3,500 / Tape & Reel			
HER15xGHA0G	DO-204AC (DO-15)	1,500 / Ammo box			

Notes:

- 1. "x" defines voltage from 50V (HER151G) to 1000V (HER158G)
- 2. "H" means AEC-Q101 qualified



CHARACTERISTICS CURVES

(T_A = 25°C unless otherwise noted)

Fig.1 Forward Current Derating Curve

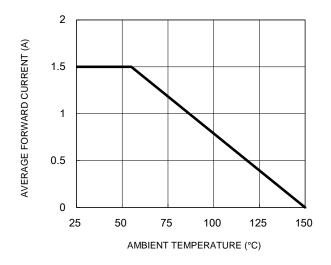


Fig.3 Typical Reverse Characteristics

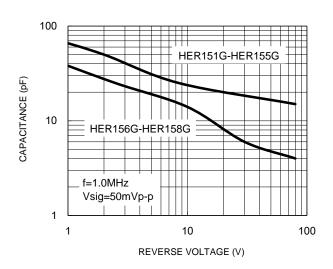
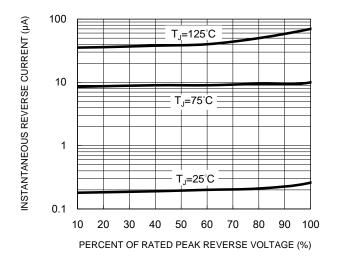


Fig.2 Typical Junction Capacitance

Fig.4 Typical Forward Characteristics



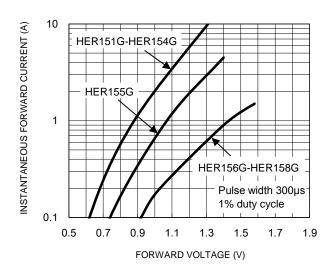
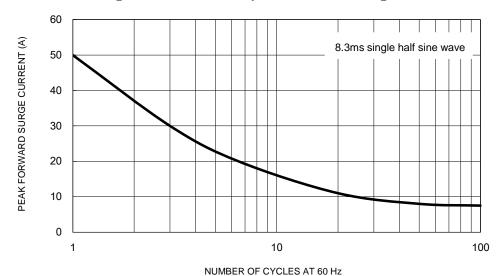


Fig.5 Maximum Non-Repetitive Forward Surge Current

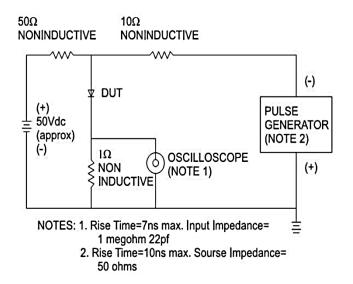


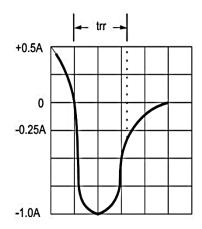


CHARACTERISTICS CURVES

 $(T_A = 25^{\circ}C \text{ unless otherwise noted})$

Fig.6 Reverse Recovery Time Characteristic and Test Circuit Diagram



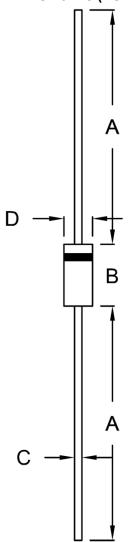






PACKAGE OUTLINE DIMENSIONS





DIM.	Unit (mm)		Unit (inch)		
Dilvi.	Min.	Max.	Min.	Max.	
А	25.40	-	1.000	-	
В	5.80	7.60	0.228	0.299	
С	0.70	0.90	0.028	0.035	
D	2.60	3.60	0.102	0.142	

MARKING DIAGRAM



= Marking Code P/N G = Green Compound

YWW = Date Code

= Factory Code F



Taiwan Semiconductor

Notice

Specifications of the products displayed herein are subject to change without notice. TSC or anyone on its behalf, assumes no responsibility or liability for any errors or inaccuracies.

Purchasers are solely responsible for the choice, selection, and use of TSC products and TSC assumes no liability for application assistance or the design of Purchasers' products.

Information contained herein is intended to provide a product description only. No license, express or implied, to any intellectual property rights is granted by this document. Except as provided in TSC's terms and conditions of sale for such products, TSC assumes no liability whatsoever, and disclaims any express or implied warranty, relating to sale and/or use of TSC products including liability or warranties relating to fitness for a particular purpose, merchantability, or infringement of any patent, copyright, or other intellectual property right.

The products shown herein are not designed for use in medical, life-saving, or life-sustaining applications. Customers using or selling these products for use in such applications do so at their own risk and agree to fully indemnify TSC for any damages resulting from such improper use or sale.